

Datasheet

Parameters

Electrical Parameters:			
Input voltage	AC85-260V 50~60Hz		
Output current	750mA		
Output voltage	DC24V		
Output ripple wave	Less than 150mV		
Environmental Conditions:			
Working temperature	-5°C~45°C		
Working relative humidity	Up to 90%		
Storage temperature	-20°C~+60°C		
Storage relative humidity	UP to 93%		
Clorage relative marrially	0. 10 00 /0		

Approved:

CE

RoHS

Product Information:		
Dimensions	72×90×66 (mm)	
Weight	188g	
Housing material	Nylon, PC	
Installation	35mm DIN rail installation	
Protection degree	IP20	
Installation Position	Distribution Box (DB)	

HDL Buspro Definition for Cable

CAT5/CAT5E	HDL Buspro	HDL Buspro/ KNX
Brown/ Orange	DC24V	Red
Brown white/ Orange white	COM	Black
Blue white/Green white	DATA-	White
Blue/ Green	DATA+	Yellow

Important Notes

- Buspro cable CAT5E or HDL Buspro/KNX cable
- Buspro connection Series connection (hand-inhand)
- When system needs more power supplies, please pay attention to the correct connection

Overview



HDL-MSP750.431 is a power supply module. The module can supply DC24V voltage , 750mA current. It has 2 kinds of connection types, the total current is 750mA

Functions

- Protection: Short circuit and over current protection
- Voltage Supply: DC24V
- Ripple Wave: Less than 150mV

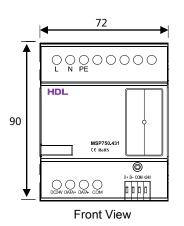
Installation Steps

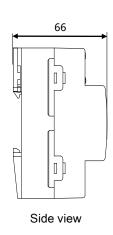
- Mount the device on the DIN rail inside the DB Box.
- Connect HDL Buspro cable.
- Check the connection, avoid any mistake.

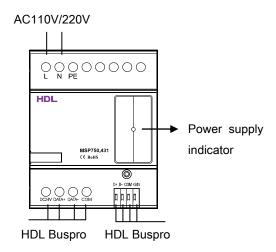


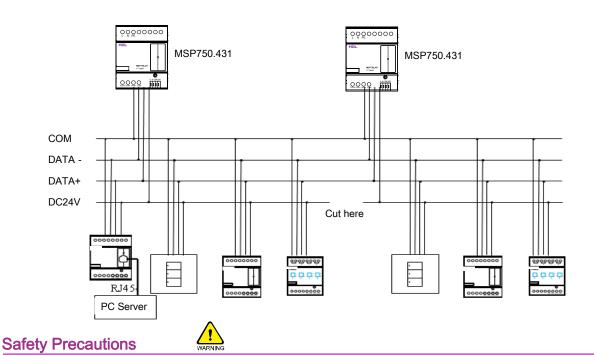
Datasheet Power Supply HDL-MSP750.431

Dimensions and Wiring









- The screw down strength should not exceed 0.4Nm
- Do not make wrong connection on Buspro interface, it will damage the Buspro interface of this module
- Never let liquids get into module, it will damage this device
- Do not get AC power into Buspro wire, it will damage all devices in the system
- Avoid contact with liquids and aggressive gas

Packing List

Datasheet

×1

Power Supply (HDL-MSP750.431)

×1